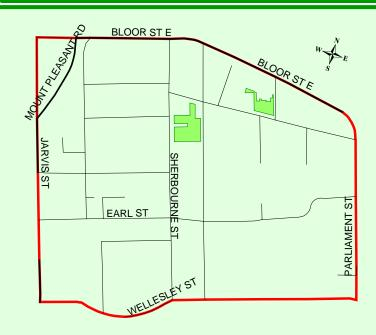
2006

## North St. James Town (74)

Social Profile #3 - Neighbourhoods Families & Dwellings

Page 1 of 3

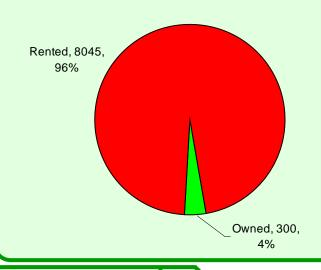


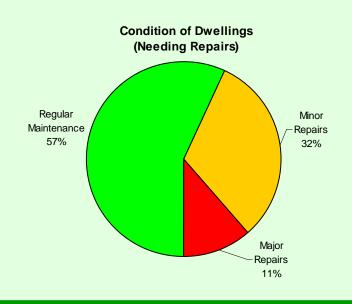
#### Keymap



Comparison to All of Toronto		
% Renters	Much Higher	
% Lone Parents	Bit Higher	
% Lone Seniors	Much Higher	
% One-Family Dwellings	Lower	
% Multi-Family Dwellings	Much Lower	
% Dwellings Requiring Major Repairs	Higher	

#### **Rented vs Owned Private Dwellings**





Prepared by the Social Policy Analysis & Research section in the Social Development, Finance and Administration Division.



Source: Statistics Canada, Census 2006 & Census 2001 © 2008 Copyright City of Toronto. All Rights Reserved.

Date of Publication: October 2008

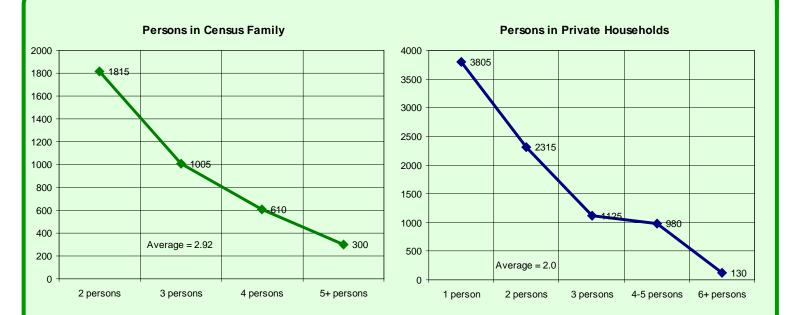
Contact: spar@toronto.ca

2006

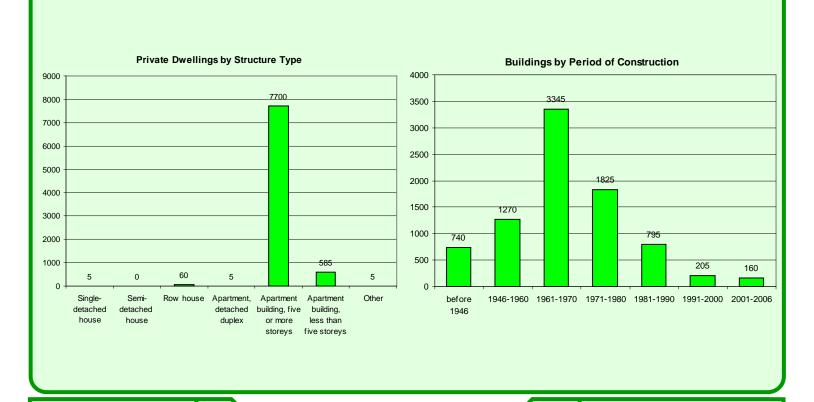
### North St. James Town (74)

Social Profile #3 - Neighbourhoods Families & Dwellings

Page 2 of 3



Census family is defined as a married couple and the children, if any, of either or both spouses; a couple living common law and the children, if any, of either or both partners; or, a lone parent of any marital status with at least one child living in the same dwelling and that child or those children. All members of a particular census family live in the same dwelling. A couple may be of opposite or same sex. Children may be children by birth, marriage or adoption regardless of their age or marital status as long as they live in the dwelling and do not have their own spouse or child living in the dwelling. A private household refers to a person or a group of persons (other than foreign residents) who occupy a private dwelling and do not have a usual place of residence elsewhere in Canada.







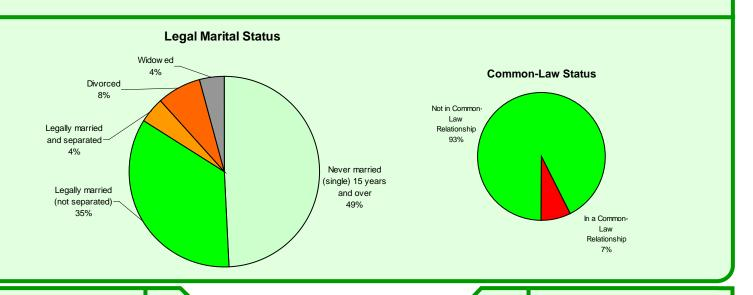
# North St. James Town (74)

Social Profile #3 - Neighbourhoods Families & Dwellings

Page 3 of 3

Couple Family Structure			
Category	Number	%	
Total couple families by family structure	2,830	100.0	
Married couples	2,295	81.1	
Without children at home	785	27.7	
With children at home	1,505	53.2	
1 child	730	25.8	
2 children	530	18.7	
3 or more children	245	8.7	
Common-law couples	535	18.9	
Without children at home	430	15.2	
With children at home	100	3.5	
1 child	55	1.9	
2 children	10	0.4	
3 or more children	30	1.1	

Lone-Parent Families			
Category	Number	%	
Total lone-parent families by sex of parent	905	100.0	
Female parent	820	90.6	
1 child	530	58.6	
2 children	205	22.7	
3 or more children	85	9.4	
Male parent	85	9.4	
1 child	70	7.7	
2 children	10	1.1	
3 or more children	0	0.0	



Prepared by the Social Policy Analysis & Research section in the Social Development, Finance and Administration Division.



Source: Statistics Canada, Census 2006
© 2008 Copyright City of Toronto. All Rights Reserved.
Date of Publication: October 2008
Contact: spar@toronto.ca